









Receive As You Throw Lousada, Portugal

Ricardo Leal, Manuel Nunes, Milene Matos





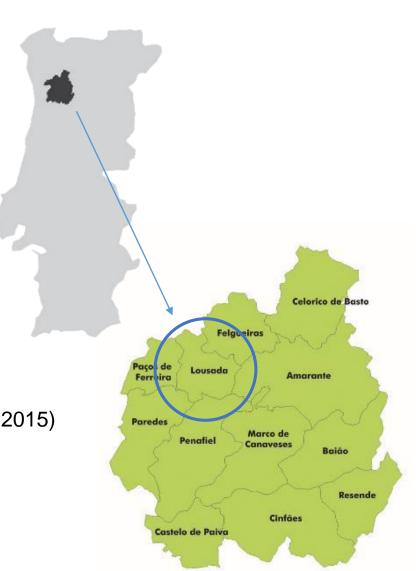


MUNICIPALITY OF LOUSADA

- Northern Portugal, Porto District
- Administrative region: Tâmega e Sousa
- Lousada area: 96 km2
- Population (2018): 46.815 inhabitants

age 0-14: 6.818age 15-64: 33.697age +64: 6.300

- Growing and ageing population
- Strong urban pressure
- Low environmental tradition and literacy (until 2015)









MUNICIPALITY OF LOUSADA









MUNICIPAL SUSTAINABILITY STRATEGY









REDUZIR AS Desigualdades



PRODUÇÃO

E CONSUMO

SUSTENTÁVEIS

























MUNICIPAL SUSTAINABILITY STRATEGY









































MUNICIPAL SUSTAINABILITY STRATEGY

NATURE CONSERVATION

Environmental education and scientific literacy

Research and nature conservation

Social engagement

RESOURCE EFFICIENCY

Infrastructural actions

Internal sustainability





Transformative Action Award, 2019

2019 TRANSFORMATIVE ACTION AWARD: SHORTLIST REVEALED



Circular Berlin, Germany

For advancing circular economy in the German capital, through providing platforms for engagement and knowledge exchange and supporting local actors through collaboration



Leuven2030, Belgium

For bringing together all local stakeholders to create a comprehensive roadmap to a carbon-neutral future, and for creating an innovative governance model to implement it



The City of Lousada, Portugal

For using environmental education to promote environmental practices, inspire and support alternative ways of creating conservation areas and job opportunities, and reconnecting local citizens with their rural landscape

















WASTE MANAGEMENT









WASTE FLOW

GENERAL WASTE













- Domestic general waste goes directly to landfill, in Lousada.
- Landfill occupation taxes updated yearly.
- No waste sorting is applied.
- Biogas is exploited.
- Residual waters are treated.










WASTE FLOW

SORTED WASTE



- Sorted waste goes to proper facility, in Lousada:
 - Final sorting by waste type
 - Compacting and shipping
- Recyclable waste is sent to final treatment, transformation and valorization.











WASTE MANAGEMENT

MAIN ISSUES

- High occupation rates of landfill.
- High amounts of **waste** produced.
- Low sorting rates.
- Non attainment of **policy** targets (32 kg/inhab/year)
- Difficult implementation of **PAYT** systems in Portugal.
- Reduced activity of the **EcoCenter**.









RECEIVE AS YOU THROW

Pilot initiative









LIXO SUSTENTAVELO, 10€

Plástico – 0,15€ Vidro – 0,05€

WEIGHING














PROCESSING













TEMPORARY DEPOSIT













OTHER WASTE













WASTE MANAGEMENT

WASTE FINAL SORTING AND SHIPPING











WASTE MANAGEMENT

"not sustainable" WASTE





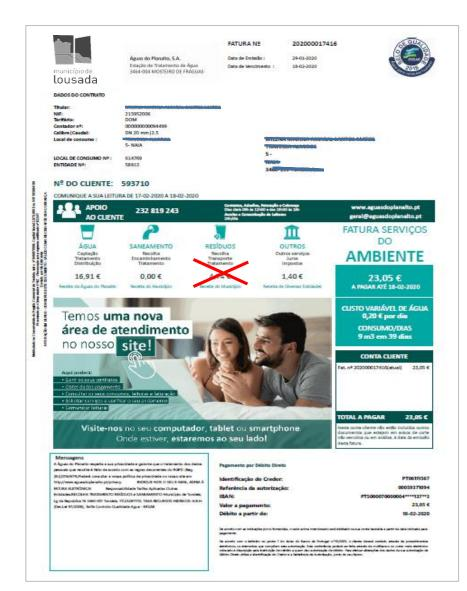






HOW DOES IT WORK?

- Sorted waste is delivered and weighed at the EcoCenter.
- A record sheet is filled in.
- Waste is accounted at the following rates:
 - Paper/cardboard 0,10€ / kg
 - Plastics/metal 0,15€ / kg
 - Glass 0,05€ / kg
- Amounts are discounted from the municipal waste treatment taxes
 (average household: 8 10 €/month).







RESULTS

- **1621** participating households (31-01-2020)

- In 2016, before the project, the EcoCenter received 16 ton of waste.
- The project started in June 5th 2017:

_	2017	41 ton (only half a year)
_	2018	217 ton
_	2019	467 ton

2020 42 ton (only january)

768 ton of recyclable waste not going to landfill!







RESULTS

	N.º DE	D	DADOS MRRU - RECO	LHA SELETIVA (TO	ON.)	RESULTADO 2016	RESULTADO	META PERSU 2020 (KG/HAB.ANO)	
SISTEMA	HABITANTES	PLÁSTICO/ METAL	PAPEL/ CARTÃO	VIDRO	TOTAL	(KG/HAB.ANO) ¹⁵	OBTIDO EM 2015 (KG/HAB.ANO)		
Castelo de Paiva	16.733	42,94	57,46	139,38	239,78	13	13		
Felgueiras	58.065	224,38	392.98	575,20	1.192.56	19	18		
Lousada	47.387	157,99	307,68	458,00	923,66	18	19	32	
Paços de Ferreira	56.340	277,94	385,84	640,95	1.304,72	22	21		
Paredes	86.854	336,09	883,76	1.044,64	2.264,49	24	21		
Penafiel	72.265	276,70	603,70	848,43	1.728,83	22	21		
Global - AMBISOUSA	337.644	1.316,04	2.631,42	3.706,59	7.654,05	21	20		

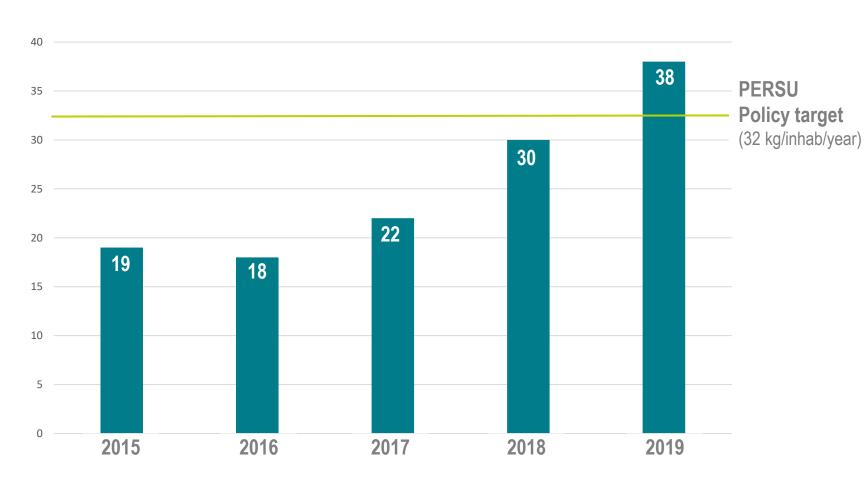
Sistema	N.º de habitantes ¹²	Dados MRRU - Recolha seletiva no 3ºT 2019 (ton)						Resultados 3º trimestre 2019	Resultados 2º trimestre 2019	Resultados 1º trimestre 2019	Meta PERSU 2020
AMBISOUSA		PAPEL	PLÀSTICO	METAL	VIDRO	CAMPAN.	TOTAL	(kg/hab.3ºTr) ¹³	(kg/hab.2ºTr)	(kg/hab.1ºTr)	(kg/hab.ano)
Castelo de Paiva	15 797	22,28	18,86	0,00	67,40	72,92	181,46	11	8	4	-
Felgueiras	56 950	162,90	87,74	2,22	220,72	72,92	546,50	9	8	6	-
Lousada	46 900	175,80	91,84	2,80	222,24	72,92	565,60	11	9	8	-
Paços de Ferreira	56 838	185,46	109,26	5,58	243,62	72,92	616,84	10	8	7	-
Paredes	86 263	188,50	159,90	13,52	376,82	72,92	811,66	9	6	7	-
Penafiel	70 333	225,88	88,68	6,06	310,62	72,92	704,16	9	8	7	-
Global - AMBISOUSA	333 081	960,82	556,28	30,18	1 441,42	437,51	3 426,21	10	8	7	32







RESULTS: SORTED WASTE KG / INHABITANT / YEAR









LARGE MEDIA COVERAGE



Projecto Lixo Sustentável do Municipio de Lousada

Entregue seu lixo reciclável (Papel, Cartão, Plástico, Vidro) no Ecocentro em Boim, Lousada e terá grandes descontos na sua fatura da Água.



Lixo Sustentável - RTP Jornal da Tarde



RTP.PT

Reciclar dá desconto nas faturas da água

Por cada quilo de papel, plástico ou vidro entregue no ec...



ECONOMIA 25/07/2018 & admin 💩

Lousadenses trocam lixo separado por descontos

Lousada, an integrative perspective



Ano do Ambiente e Biodiversidade VIVER LOUSADA 2017



Thank you!



























